

TRC Construction Public Company Limited

Corporate Presentation 2012 Operating Performance **Opportunity Day** 6 March 2013





TRC Construction Public Company Limited

Company Overview

Ongoing and Future Developments

≻Key Financial Highlights

≻Q&A Session

Company Overview

Vision

To become the leading contractor of Thailand delivering projects in respect of standard and safety for both natural gas pipeline, petrochemical industry and energy fields along with its sustainable growth.

Mission

- 1. To enhance the company's consistent growth with the good conduct of the corporate governance practice for highly benefit of the company and its shareholders.
- 2. To recognize human dignity by treating all employees on fairly basis with disregard of race, class, complexion or religion.
- 3. To emphasize human development through rendering knowledge gain, skill and expertise trainings as well as required knowledge in concerned areas for the company's sustainable growth.
- 4. To strive toward teamwork performance, passing on skill and knowledge including experience from one generation through another.
- 5. To emphasize design engineering works, encourage learning participation and utilize new technology in cooperation with both domestic and international alliances to develop Thai engineers' capability to be identical with the international ones.







Leading Turnkey Solution Provider Company

TRC Construction Public Company Limited **Ubon Bio-Ethanol Project** Revamp OCS#1 **Pipeline Project** Wang Noi-Kaeng Khoi Project **SNING CEREMON Oman Project** 00,000 LPD UBON **BIO ETHANOL PROJECT** Bangchak Bio Diesel UBON BED ETHINIOL CO., LTD MUMANN WEAT MORN CO., LTD CONT. AND JACTS From "Small Business" to "International Thailand Multi-million Company" 2005 2006 2010 2013 **Contractor EPC Contractor Project Developer** Investor Bidding with many Providing Engineering, • Utilizing EPC For sustainable growth competitors and lower Procurement & experiences and become margin Construction services the "ONE STOP with fewer competitors SERVICE" for our clients and higher margin

IRC

Our Core Business



TRC Construction Public Company Limited



Pipeline Construction for Energy and Petrochemical Industry



Mechanical Installation and Process Plant Construction for Energy and Petrochemical Industry



Project Development and Investment



EPC Services in Overseas







Continuously growing sustainable revenue and profit stream while creating loyal and engaged customers Competent and experienced professional management team & operation personnel



Establishing strong strategic alliances and focus on high margin projects with high barriers to entry Strong risk management and solid liquidity management to enables financial flexibility

Our Quality, Health, Safety and Environmental Promises

TRC Construction Public Company Limited

TRC



New HSE Achievement "3 years LTI Free of Oman Project"









Our Reputable Clients





Good Corporate Governance Promises



	<u>20</u>	<u>)11</u>	201	.2
		Listed		Listed
	TRC	Companies	TRC	Companies
		Average		Average
Data for Evaluation	2010 publicly ava	ailable information	2011 publicly availa	able information
1. <u>Overall Ranking</u>	83%	77%	<mark>88%</mark>	77%
	Excellent and	d Outstanding	Excellent and	Outstanding
			*Noted Higher	Score
2. <u>Ranking by Categories</u>				
1. Shareholders Rights	87%	90%	86%	88%
2. Equitable Treatment of Shareholders	92%	85%	92%	84%
3. Stakeholders Rights	69%	61%	82%	65%
4. Financial Transparency and Information Disclosure	92%	89%	96%	88%
5. Role and Responsbilities of the Board	77%	64%	86%	63%

TRC commits in delivering value to our shareholders.



ผลประเมินการกำกับดูแลกิจการบริษัทจดทะเบียนไทยประจำปี 2555 (Corporate Governance Report of Thai Listed Companies 2012) บริษัท ทีอาร์ซี คอนสตรัคชั่น จำกัด (มหาชน) (TRC)

<u>ข้อมูลที่ใช้ในการประเมิน</u>

ข้อมูลประจำปี 2554 ของบริษัทจดทะเบียนที่เปิดเผยต่อสาธารณชน

<u>ผลการประเมิน</u>

1. คะแนนเฉลี่ยโดยรวม

บริษัทจด <mark>ท</mark> ะเบียนโดยรวม	SET100 Index	SET50 Index	บริษัท
77%	86%	88%	88%

หมวด	คะแนน					
	บริษัทจดทะเบียน โดยรวม	SET100 Index	SET50 Index	บริษัท		
สิทธิของผู้ถือหุ้น	88%	94%	94%	86%		
การปฏิบัติต่อผู้ถือหุ้นอย่างเท่าเทียมกัน	84%	88%	89%	92%		
สิทธิของผู้มีส่วนได้เสีย	65%	82%	88%	82%		
การเปิดเผยข้อมูลและความโปร่งใส	88%	94%	95%	96%		
ความรับผิดชอบของคณะกรรมการ	63%	77%	78%	86%		

2. คะแนนรายหมวด

เพื่อช่วยให้บริษัทพัฒนาระดับการกำกับดูแลกิจการอย่างมีประสิทธิผลและเหมาะสมกับบริษัท





TRC Construction Public Company Limited

Company Overview

Ongoing and Future Developments

≻Key Financial Highlights

≻Q&A Session

TRC Revenues Growth

- Core Businesses On-going
 - Gulf SPP and IPP Package
 - Ebon Bio Ethanol Project
 - PTTAR-IRPC Multiproduct Pipeline
 - Green ABS VI Project
 - GUT Pipeline Project
- Expansion in Oman
 - Petrogas Rima (extension contract)
 - PTTEP Oman
 - EPCC and O&M in oil & gas sector and petrochemical industry
- Investment Scheme
 - Energy projects in neighboring countries
 - Natural resources project



On-going Core Business: Gulf JP Pipeline Project TRC

TRC Construction Public Company Limited





Gulf SPP and IPP Pipeline Package

- > **Owner:** Gulf JP Co., Ltd Group
- TRC's Work Value:
 - IPP: THB 1,185 million + USD 16.345 million
 - 7SPP : THB 831 million + USD 4.745 million

Scope of Work:

Gas Pipeline EPC Package for Natural Gas Transmission Pipeline Construction Work and Metering and Regulation Station for 7 SPP Projects and 1 IPP Project in Saraburi, Chachoengsao, Rayong and Prathumthani Province

Work Period:

- > **IPP :** Oct 11 Jun 13
- > **7SPP** : Oct 11 Sep 13
- % of Completion as at 31 Dec 2012:
 - ▶ **IPP**: 75%
 - 4SPP: 99%
 (3SPP: 100%Completion)

On-going Core Business: Ethanol Processing Plant



Ubon Bio Ethanol Project

- > **Owner** : Ubon Bio Ethanol Co., Ltd.
- SKW's Work Value: THB 2,134 million

Scope of Work:

Plant Out Side Battery Limit ("OSBL") EPCC Package for Ethanol Processing Plant with a capacity of 400,000 liter per day utilizing dry and fresh cassava as raw material

TRC

- Work Period : Mar 11- Dec 12
- > % of Completion as at 31 Dec 2012: 95%



Ethanol Processing Plant





On-going Core Business: PTTAR-IRPC Multiproduct TRC

TRC Construction Public Company Limited



PTTAR-IRPC Multiproduct Project

- > **Owner:** IRPC Public Company Limited
- > TRC's Work Value: THB 723 million
- Scope of Work: Multiproduct pipeline installation between IRPC Tank to PTTAR Refinery
- Work Period: Jul 11 Apr 13
- **% of Completion as at 31 Dec 2012:** 88%



On-going Core Business: Green ABS VI Project



TRC Construction Public Company Limited



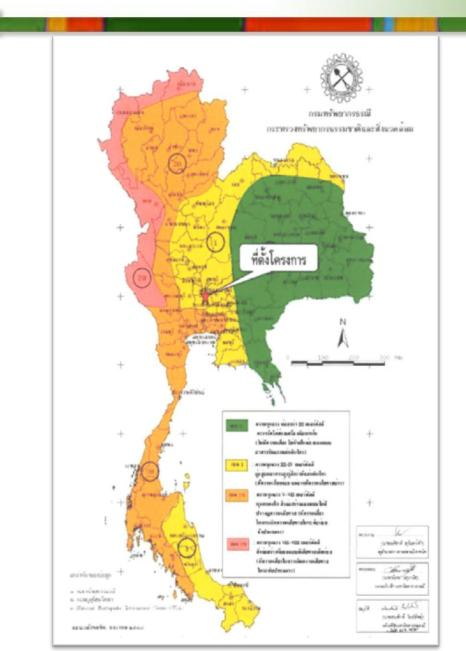


Green ABS VI Project

- **Owner :** Thai ABS Company Limited
- SKW's Work Value: THB 280 million
- Scope of Work:
 - Construction of Concrete Steel Buildings, Steel Structure and Infrastructure
 - Project location at inside IRPC plant, Rayong Province
- Work Period: Jan 12 Dec 12
- **% of Completion as at 31 Dec 2012:** 92%



On-going Core Business: GUT Gas Pipeline Project TRC



GUT Gas Pipeline Project

- > **Owner:** Gulf JP UT Company Limited
- TRC's Work Value: THB 1,547 million

Scope of Work:

- EPC of 28 inches diameter Natural Gas Pipeline length approximately 21 km. and two block valve stations and one metering station for GUT Power Plant (IPP)
- Project located in Rojana Industrial
 Park 3, Ayutthaya Province
- Work Period: Aug 12 Jul 14
- % of Completion as at 31 Dec 2012: Still during Engineering Stage

Expansion in Oman: Petrogas Rima

(2 – Year Extension Contract)





Pipeline Project

- Owner: Petrogas Rima LLC (Total contract period is 3 years + 1 year + 1 year)
- TRC Middle East LLC's Work Value: Approximately of THB 388 million (2-Year Extension Contract)

Scope of Work:


- Engineering, Procurement and Construction of production flow lines and water injection flow lines connecting the drilling wells together.
- Work Period: May 2012 Apr 2014
- > **Type of Contract:** EPC Contract
- > % of Completion as at 31 Dec 2012: 31%

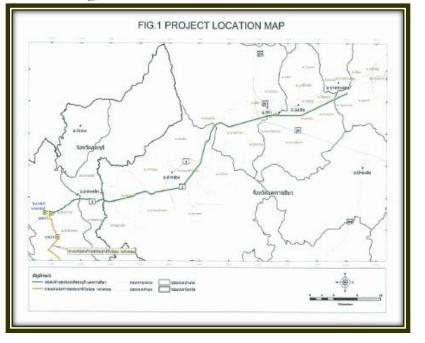


Project Name	Approximate Project Value (MB)	Estimate Project Period
A. Natural Gas Pipeline		
A.1 Provincial Gas Transmission Pipeline	4,000 - 5,000	2013 - 2015
A.2 SPPs	1,000	2013 - 2014
A.3 Distribution Pipelines	1,000	2013 onwards
A.4 Construction Call Off Services	n/a	2013 onwards
B. Processing Plant		
B.1 Waste to Energy	2,000	2013 - 2014
B.2 Alternative Fuel (Bio Diesel / Ethanol Plant)	1,000	2013 - 2014
B.3 CBG for NGV	70	2013
C. Oman Two Projects	700	2013 - 2016
Total	Approximate 10,770	

Natural Gas Pipeline Project: Provincial Gas Transmission Pipeline







Provincial Gas Transmission Pipeline Project to Nakhon Ratchasima

Owner: PTT Public Company Limited

Scope of Work:

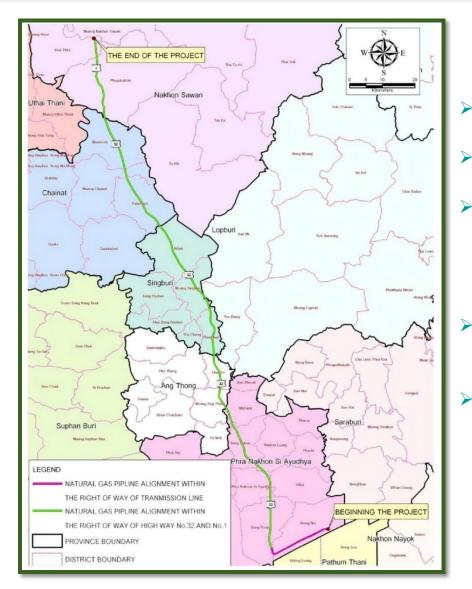
 \triangleright

>

- EPC of a new Pipeline approximately 112 km. of 28 inch diameter main transmission pipeline from Saraburi to Nakhon Ratchasima
- EPC new 6 Block Valve Stations and 1 receiving station
- Along Highway No.2 (Mittraphab Road)
- Contract Period: 900 days
- **Bidding:** TRC to joint venture with Sinopec to bid in May 2013
- Target: To be awarded on 1 Sep 2013

Natural Gas Pipeline Project: Provincial Gas Transmission Pipeline





<u>Provincial Gas Transmission Pipeline</u> <u>Project to Nakhon Sawan</u>

- Owner: PTT Public Company Limited
- **Contractor:** China Petroleum Pipeline Bureau (CPP)

Scope of Work:

- EPC new 12 Block Valve Stations, 1 Launcher station and 1 receiver station
- Alongside Highway No.1 and 32
- Contract Period: 758 days (Awarded to CPP on 1 Mar 2013)
- Term of bidding: TRC will bid as Subcontractor

Natural Gas Pipeline Project: SPPs



	บริษัท	ปริมาณพลังไฟฟ้าเสนอขาย (เมกะวัตต์)	
1	บริษัท มาบยางพร คลีน เอนเนอจี จำกัด	90	
2	บริษัท เอสเอสยูที จำกัด (โครงการบางปู โคเจนเนอเรชั่น บล็อค 2)	90	
3	บริษัท เอสเอสยูที จำกัด (โครงการบางปู โคเจนเนอเรชั่น บล็อค 1)	90	
4	บริษัท ไทย เอ็นเนอร์จี เจเนอเรเตอร์ จำกัด	90	
5	บริษัท ราชบุรีเวอลด์ โคเจนเนอเรชั่น จำกัด (โครงการที่ 1)	90	
6	บริษัท ราชบุรีเวอลด์ โคเจนเนอเรชั่น จำกัด (โครงการที่ 2)	90	
7	บริษัท ระยอง อิเล็คตริก เจเนอเรติ้ง จำกัด	90	
8	บริษัท บางกะดี คลีน เอนเนอจี จำกัด	90	
9	บริษัท กบินทร์ โคเจน จำกัด	90	
10	บริษัท พลังงาน พรหมบุรี จำกัด	90	
11	บริษัท ไทยออยล์ จำกัด (มหาชน) (โครงการที่1)	90	
12	บริษัท บ่อวิน คลีน เอนเนอจี จำกัด	90	
13	บริษัท พานทอง คลีน เพาเวอร์ จำกัด	90	
14	บริษัท พานทอง คลีน เอนเนอจี จำกัด	90	
15	บริษัท ผลิตไฟฟ้า นวนคร จำกัด (โครงการที่ 1)	90	
16	บริษัท พีพีพีทีที่ จำกัด	90	
17	บริษัท อีสเทิร์น ซีบอร์ด เพาเวอร์ จำกัด	90	
18	บริษัท แอ๊ดวานซ์ อะโกร เอเชีย จำกัด	90	
19	บริษัท ไทยออยล์ จำกัด (มหาชน) (โครงการที่2)	90	
20	บริษัท สยามเพียวไรซ์ จำกัด	90	
21	บริษัท อิเล็คตริก แอนด์ สตีม จำกัด	90	
22	บริษัท ผลิตไฟฟ้า จำกัด (มหาชน) (โครงการ TJ Cogen)	90	
	ราม	1,980	

Natural Gas Pipeline Projects: SPPs

- focusing on expansion of the construction works for natural gas transmission pipeline projects for both IPP and SPP
- **Targeted Customer:** 22 SPP Producers, approved by the Energy Regulatory Commission of Thailand (ERC) for power supply during 2015 – 2021 according to PDP 2012

Natural Gas Pipeline Project: Distribution Pipelines

TRC Construction Public Company Limited

TRC





<u>Navanakorn-Rangsit Interconnecting</u> <u>Pipeline Project</u>

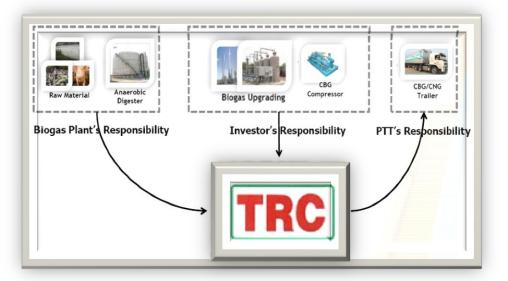
Owner: PTT Public Company Limited

Scope of Work:

- EPC of a new Pipeline approximately 6.2 km of 28 inch main transmission pipeline from KP.20 of the PTP-NS Pipeline in Bang Pa-in to NVRS Gas Pipeline network
- EPC one MR Stations and one Receiver Station.
- Alongside Highway No.9
- Construction Period: 638 days after award
- **Target:** to be awarded on 1 Aug 2013

Processing Plant: CBG for NGV







<u>Compressed Bio-Methane Gas for</u> <u>NGV Project</u>

- > Type of Project: Investment
- **Total Investment:** THB 74 Million
- Scope of Work:
 - Invest in CBG plant to supply PTT NGV Station approximately 9 tons/day (approximately 3,000 tons/year)
 - Project Location at Bangsaphan Noi District, Prachuap Khiri Khan Province
- Project Status: Awarded from PTT subject to approval from EPPO





TRC Construction Public Company Limited

Company Overview

Ongoing and Future Developments

Key Financial Highlights

▶Q&A Session

2012 & 2011 Performance of TRC and its Subsidiaries



TRC Construction Public Company Limited (Unit : Million Baht)

			5.4	
	Year 2012	Year 2011	Difference	
			(2012 -	- 2011)
			Amount	Percentage
Services income & sales	4,314.74	2,227.80	2,086.94	93.68
Other revenues	29.41	33.74	-4.33	-12.83
Total income	4,344.15	2,261.54	2,082.61	92.09
Cost of services & sales	-3,849.49	-1,901.75	1,947.74	102.42
Gross profit	465.25	326.05	139.20	42.69
Administrative expenses	-198.30	-183.27	15.02	8.20
Loss on write-off withholding tax deducted at source	0.00	-2.49	-2.49	-100.00
Profit before share of loss from investment in joint venture,	296.36	174.03	122.34	70.30
finance cost and tax				
Share of loss from investment in joint venture	-0.004	-0.09	-0.09	-104.38
Finance cost	-4.91	-3.77	1.14	30.31
Тах	-67.01	-12.58	54.44	432.88
Net Profit	224.44	157.60	66.84	42.41
Minority interest of the subsidiaries	16.12	-8.56	24.68	-288.32
Net profit attribute to equity holders of the parent	240.56	149.04	91.52	61.41
Earnings per Share (Baht)	0.72	0.45		
Gross Profit Margin	10.78%	14.64%		
Net Profit Margin	5.54%	6.59%		
Debt to Equity (Times)	1.54	1.98		

2012 Performance of TRC and its Subsidiaries



TRC Construction Public Company Limited

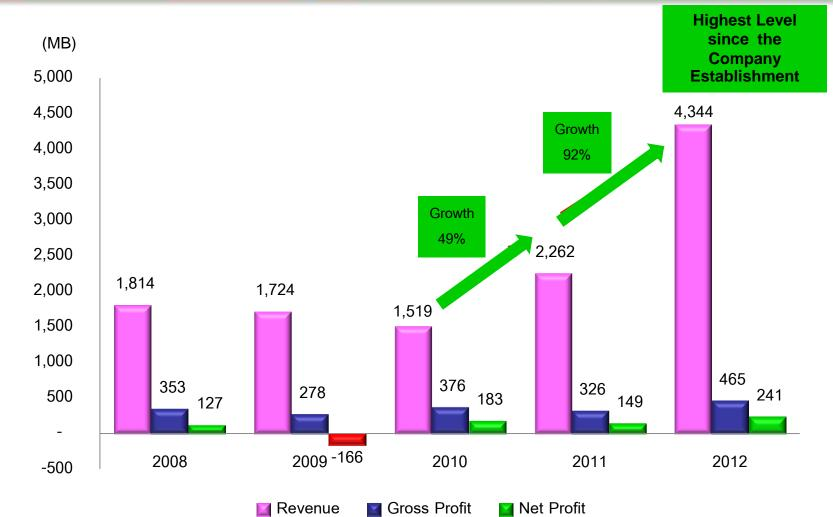
(Unit	2	Million	Baht)	
-------	---	---------	-------	--

						(0	
	TRC	SKW	TRC Middle East	TRC Engineering	TRC International	TRC Investment	TRC Consol
			(Oman)	(Oman)	(Hong Kong)	(Mauritius)	
Construction services income	2,393.82	1,540.04	177.39	203.49	6.03	-	4,314.74
Interest income	4.18	3.78	-	-	0.43	-	6.99
Other income	12.71	8.85	1.20	0.09	-	0.30	22.42
Total revenues	2,410.72	1,552.66	178.60	203.58	6.47	0.30	4,344.15
Cost of services	-2,053.26	-1,421.85	-161.10	-220.08	-	-	-3,849.49
Gross profit	340.56	118.19	16.30	-16.59	-	-	465.25
Administrative expenses and finance cost	-124.39	-24.13	-22.71	-30.28	-2.65	-0.23	-202.99
Share of loss from investments in JV							-0.004
Loss from impairment of investment		-0.07			-13.65	-0.22	-0.22
Profit before tax	233.06	106.69	-5.21	-46.78	3.82	0.07	291.45
Тах	-53.70	-13.31					-67.01
Profit for the year	179.37	93.30	-5.21	-46.78	-9.84	0.07	224.44
Non-controlling interests of the subsidiaries	3						
(40% for TRC Middle East and 30% for TRC	C Engineering)						16.12
Profit attributable to Equity Holders of the	Company						240.56
Gross Profit Margin	14.23%	7.67%	9.19%	-8.15%			10.78%
Net Profit Margin	7.44%	6.01%	-2.92%	-22.98%			5.17%

In 2012, Oman Subsidiaries had loss from operation.

Total Revenue & Net Profit

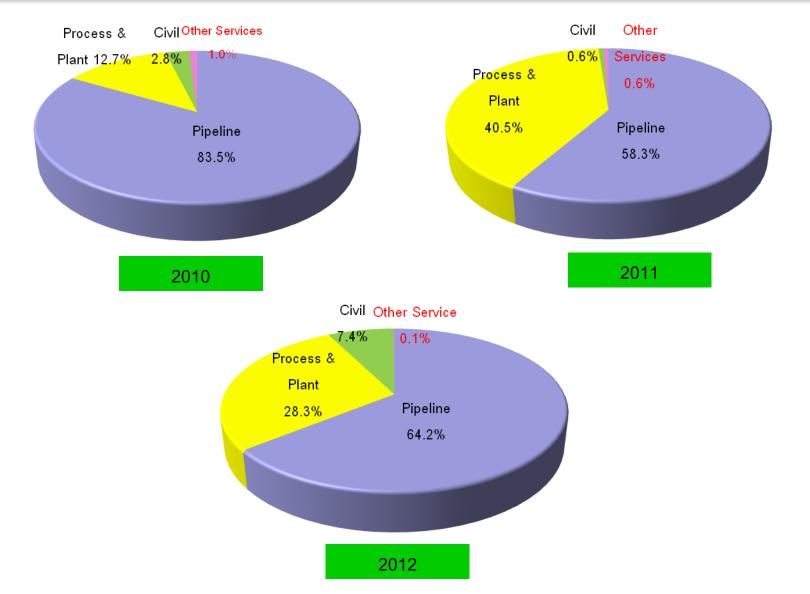




Services Income Break-Down

TRC Construction Public Company Limited

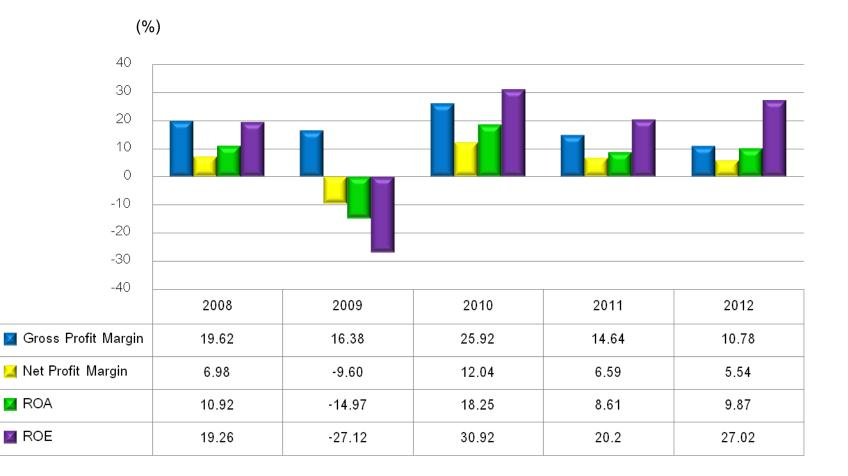
TRC



31

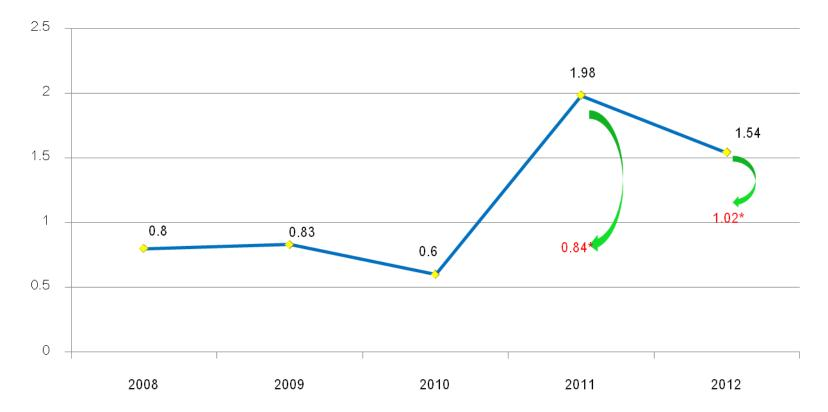
Profitability Ratio









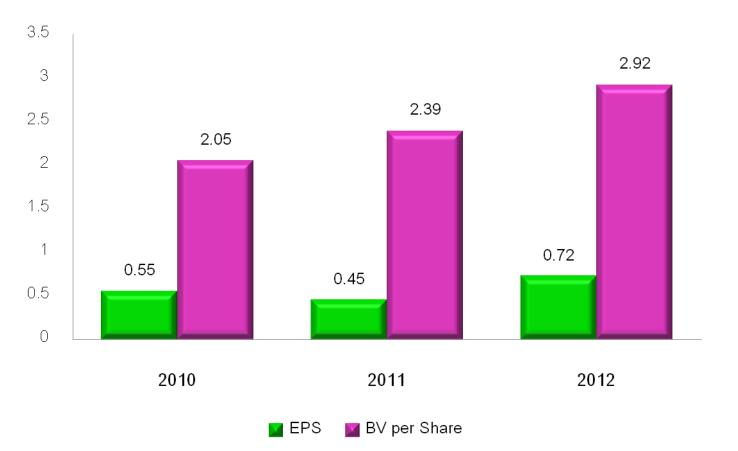


* Calculated from (Total Liabilities-Advances from Customers-Unearned Construction Revenue)/Total Equity

EPS & Book Value

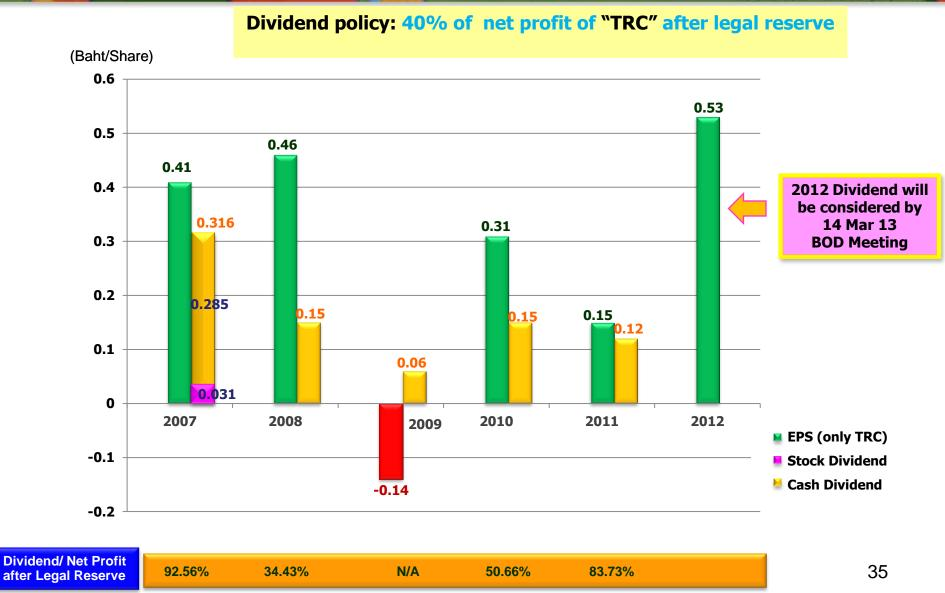
TRC

(Baht/Share)



Dividend Payout Summary

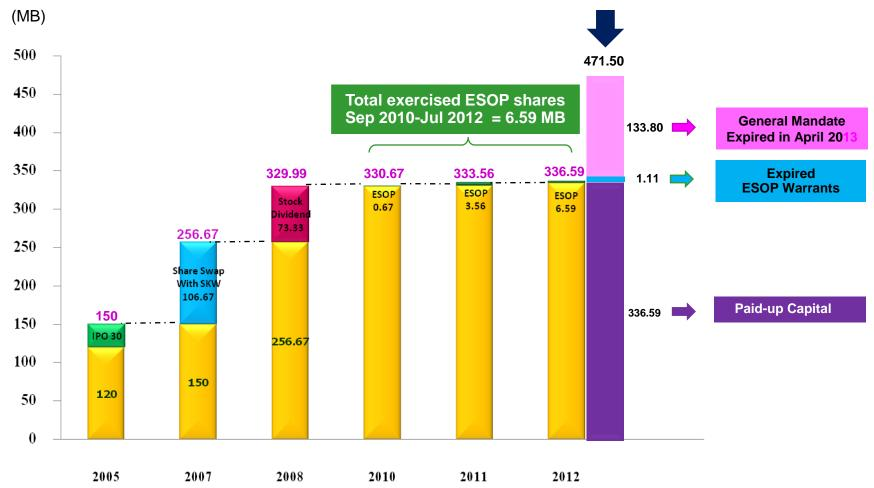




Paid-up Capital







Comparison of ROE with leading contractors



TRC Construction Public Company Limited

Symbol	2010	2011	2012
ITD	2.77%	-17.95%	1.37%
STEC	10.03%	17.86%	19.12%
СК	-5.85%	15.01%	7.36%
CNT	25.41%	10.00%	26.72%
NWR	3.63%	6.57%	31.69%
EMC	-8.06%	2.34%	3.79%
PLE	12.19%	-15.08%	-2.40%
PAE	-200.66%	166.50%	N.A.
TRC	30.92%	20.20%	27.02%

Source : www.set.or.th



(Unit : Baht/Share)

Symbol	2010	2011	2012
ITD	0.07	-0.41	0.03
STEC	0.37	0.76	0.98
СК	-0.21	0.56	0.34
CNT	0.89	0.36	0.93
NWR	0.03	0.06	0.35
EMC	-0.12	0.04	0.02
PLE	0.3	-0.37	-0.05
PAE	-0.17	0.06	0.44
TRC	0.55	0.45	0.72

Comparison of Gross Profit / Net Profit Margin with Leading Contractors



TRC Construction Public Company Limited

	20	10	20	11	2012		
Symbol	Gross Profit Margin	Net Profit Margin	Gross Profit Margin	Net Profit Margin	Gross Profit Margin	Net Profit Margin	
ITD	6.65%	0.76%	7.14%	-3.78%	10.70%	0.27%	
STEC	9.26%	4.74%	8.29%	6.03%	8.32%	5.77%	
СК	2.89%	-3.39%	5.40%	6.70%	10.77%	2.54%	
CNT	12.93%	8.58%	6.66%	3.42%	8.86%	6.36%	
NWR	11.58%	0.33%	3.69%	2.17%	8.31%	7.41%	
EMC	-0.09%	-3.04%	4.51%	0.61%	3.08%	0.86%	
PLE	6.29%	2.84%	0.79%	-3.30%	5.17%	-0.62%	
PAE	-0.13%	-17.68%	8.60%	2.54%	-11.66%	-19.62%	
TRC	25.92%	12.04%	14.65%	6.59%	10.78%	5.54%	

Source : Form 56-1

Comparison of Dividend Yield with Leading Contractors

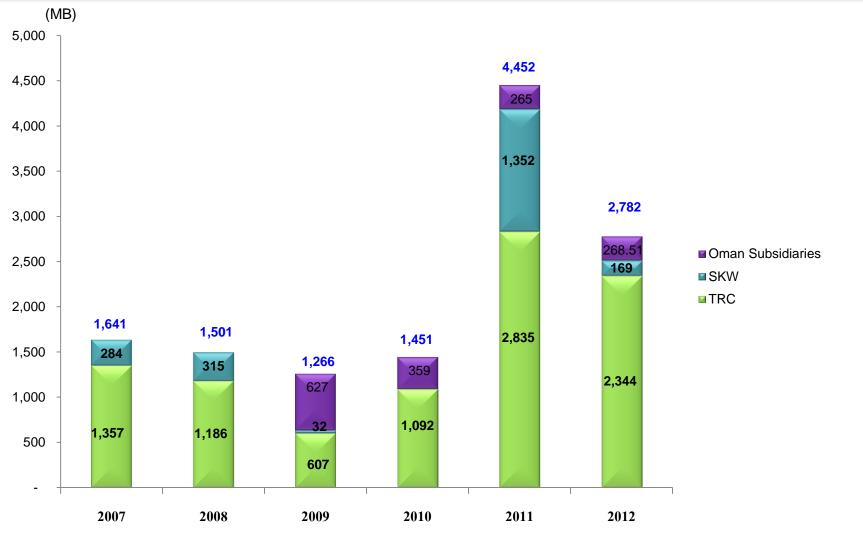


TRC Construction Public Company Limited

Symbol	2010	2011	2012
ITD	N.A.	1.38%	N.A.
STEC	0.97%	1.79%	2.02%
СК	0.92%	1.32%	2.61%
CNT	4.02%	12.70%	3.00%
NWR	N.A.	N.A.	N.A.
EMC	N.A.	N.A.	N.A.
PLE	N.A.	N.A.	2.02%
PAE	N.A.	N.A.	N.A.
TRC	1.44%	4.67%	1.62%

Source : www.set.or.th

TRC Group Backlog



TRC



Project Name	Type of Works	Project Owner/ Client	Work Value (MB)	Uncompleted Work Value (MB)	Project	Period
1. GUT Gas Pipeline Project	E, P, C	Gulf JP UT Co., Ltd.	1,547.43	1,547.43	Aug 12	Jul 14
2. Gas Pipeline Construction Work for Gulf JP's IPP Project (The Project value 1,185 MB and USD 16.345 Million)	E, P, C	Gulf JP Co., Ltd.	1,684.22	433.97 ⁽²⁾	Oct 11	Jun 13
3. Schedule of Rate Period Contract for Mains and Services at Various Location	E, P, C	PTT Natural Gas Distribution Co., Ltd.	144.00	103.17	Nov 11	Oct 13
4. PTTAR-IRPC Multiproduct Pipeline	E, P, C	IRPC Public Company Limited	722.50	90.60	Jul 11	Apr 13
5. Mechanical and Piping Work Packing of C5	E, P, C	BST Specialty Co., Ltd.	72.00	45.42	Aug 12	Feb 13
6. N/G pipeline to OTS&PRS	E, P, C	AMATA Natural Gas Distribution Co., Ltd.	76.00	41.80	Jun 12	Feb 13
7. Installation Equipment, Piping Electrical and Instrument System	E, P, C	PTT Global Chemical Public Company Limited	32.00	32.00	Jan 13	Aug 13
8. Pilot Plant at BST Site#2-NB latex Plant Project	E, P, C	Bangkok Synthetics Co., Ltd.	38.00	26.05	Nov 12	Feb 13
9. Schedule of Rate Period Contract for HDPE Natural Gas Pipeline Distribution Project	E, P, C	AMATA Natural Gas Distribution Co., Ltd.	58.00	11.07	Nov 11	Oct 13
10-13. Pipeline Construction Work for Gulf JP's SPP Project (4 Uncompleted construction contracts)	E, P, C	Gulf JP Co., Ltd.	559.45	6.55	Oct 10	Sep 13
						42



Project Name	Type of Works	Project Owner/ Client	Work Value (MB)	Uncompleted Work Value (MB)	Project	Period
14. SBR Ammonia Distribution Piping Project	E, P, C	Bangkok Synthetics Co., Ltd.	21.50	5.32	Nov 12	Feb 13
15. TPP Pipe Rack Extension (State#1)	E, P, C	 Bangkok Industrial Gas Co., Ltd. Thai Industrial Gases Public Company Limited Vinythai Public Company 	15.71	0.38	Sep 11	Dec 11
16. Detailed Design of Pipeline for TBKK (Thailand) Co.,Ltd., Amata Nakorn Industrial Estate	E	TBKK (Thailand) Co., Ltd.	0.08	0.08	Jan 13	Jan 13
Total 16 Projects			4,970.89	2,344.47		



Project Name	Type of Works	Project Owner/ Client	Work Value (MB)	Uncompleted Work Value (MB)	Project	Period
1. The Construction and Commissioning of 400,000 Liter per Day Ethanol Plant Project	E, P, C	Ubon Bio Ethanol Co., Ltd.	2,134.10	101.66	Mar 11	Dec 12
2. Civil works for Green ABS VI Project	E, P, C	Thai ABS Co., Ltd.	280.00	23.17	Jan 12	Oct 12
3. Water Treatment Plant	E, P, C	Electricity Authority of Thailand	20.36	20.36	Sep 11	Oct 13
4. Klong Sai Bridge Project	С	Department of Rural Roads	14.05	9.88	May 12	Apr 13
5. Sub district Administration Office Building Project	С	Nakhon Sawan Subdistrict Administration Office	9.32	9.32	Jul 11	Oct 11
6. Khao Pra Wang Route Project, Nakhon Sawan Province	С	Department of Rural Roads	4.67	4.67	Jul 11	Oct 11
Total 6 Projects			2,462.50	169.06		

TRC Middle East LLC's Backlog



Project Name	Type of Works	Project Owner/ Client	Work Value (MB)	Uncompleted Work Value (MB)	Project	Period
Construction of Flow Lines Rima Satellites Small Fields	E,P,C	Petrogas Rima LLC Sultanate of	387.67	268.51	May 12	Apr 14
(The extension contract another 2 years, work value		Oman				
approximately of OMR 4.8 Million)						
Total 1 Project			387.67	268.51		

TRC

TRC Group	No. of the Projects	Remaining Work Value (MB)
TRC Construction Public Company Limited	16	2,344
Sahakarn Wisavakorn Co., Ltd.	6	169
TRC Middle East LLC, Sultanate of Oman	1	<u>269</u>
Total Backlog as at 31 December 2012	<u>23</u>	<u>2,782</u>





Company Overview

Ongoing and Future Developments

≻Key Financial Highlights

Q&A Session



Thank You

